EPA PROGRAM OVERVIEW

Time Frame Menu: Select a time frame (e.g., 3 months or "custom") to control all subsequent pages.

Page Menus: Select one of five pages based on topic: Program Overview, Trainees, Evaluators, CCC Report, or Data Export.



Program Overview

Trainees

Evaluators

CCC Report Data Export

PROGRAM OVERVIEW

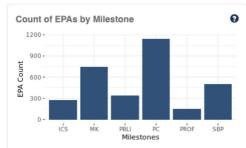
Time frame $\overline{\mathbb{A}}$ Past Year

Active Trainees: Number of trainees who have participated in at least one faculty-to-trainee rating.

Count of EPAs: Number of faculty-to-trainee ratings that have been completed by competency.

Active Faculty: Number of faculty who have faculty-to-trainee rating. Total Evaluations: Number of faculty who have participated in at least one faculty-totrainee rating.





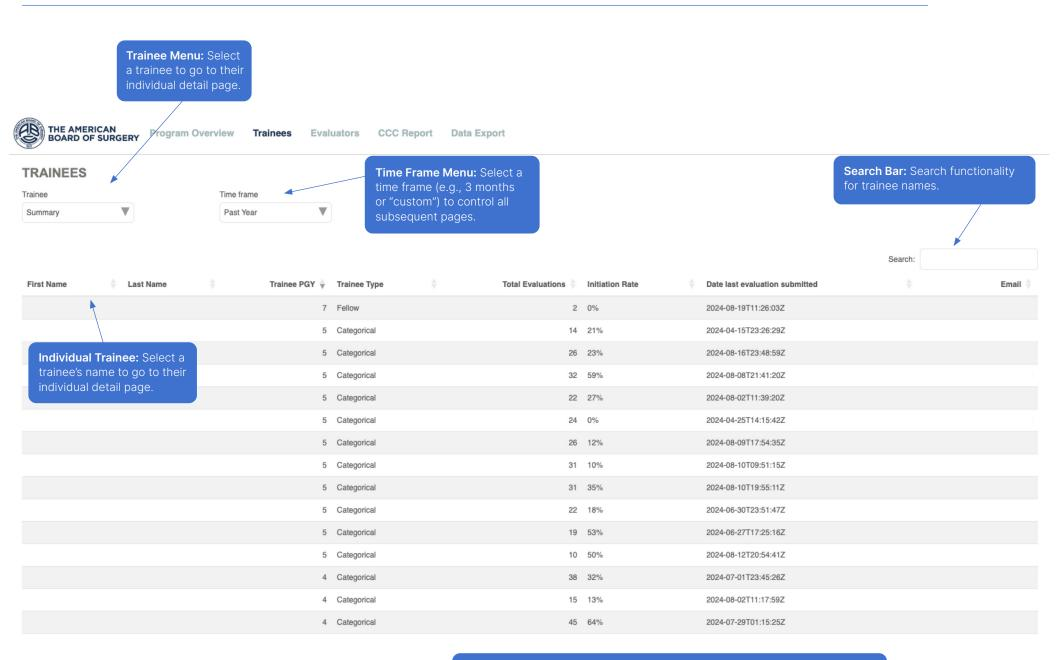




Leaderboard - Trainees						9			
Leaderboard - Trainees									
First Name	ee PGY 🏺	Evaluations 🔷	Pre 🛊	Intra 💠	Post 🖣	Others 🔷			
	4	38	17	18	0	3			
Leaderboard - Trainees: Evaluations: Total EPAs	2	19	10	4	2	3			
	2	36	9	21	3	3			
<u>Pre</u> : Total preoperative EPAs	4	21	8	8	0	5			
<u>Intra</u> : Total intraoperative EPAs	2	27	7	16	1	3			
<u>Post</u> : Total postoperative EPAs <u>Other</u> : Consult, Trauma, etc. EPAs			-						
	3	10	7	3	0	0			
	2	45	6	20	1	18			
	3	21	6	8	0	7			
	4	38	5	23	4	6			



TRAINEES' OVERVIEW



<u>Total Evaluations</u>: Number of faculty-to-trainee EPAs completed.

Initiation Rate: Percent of faculty-to-trainee EPAs initiated by trainee.

Date Last Evaluation Submitted: Date and time of last faculty-to-trainee EPA.

INDIVIDUAL TRAINEE SUMMARY

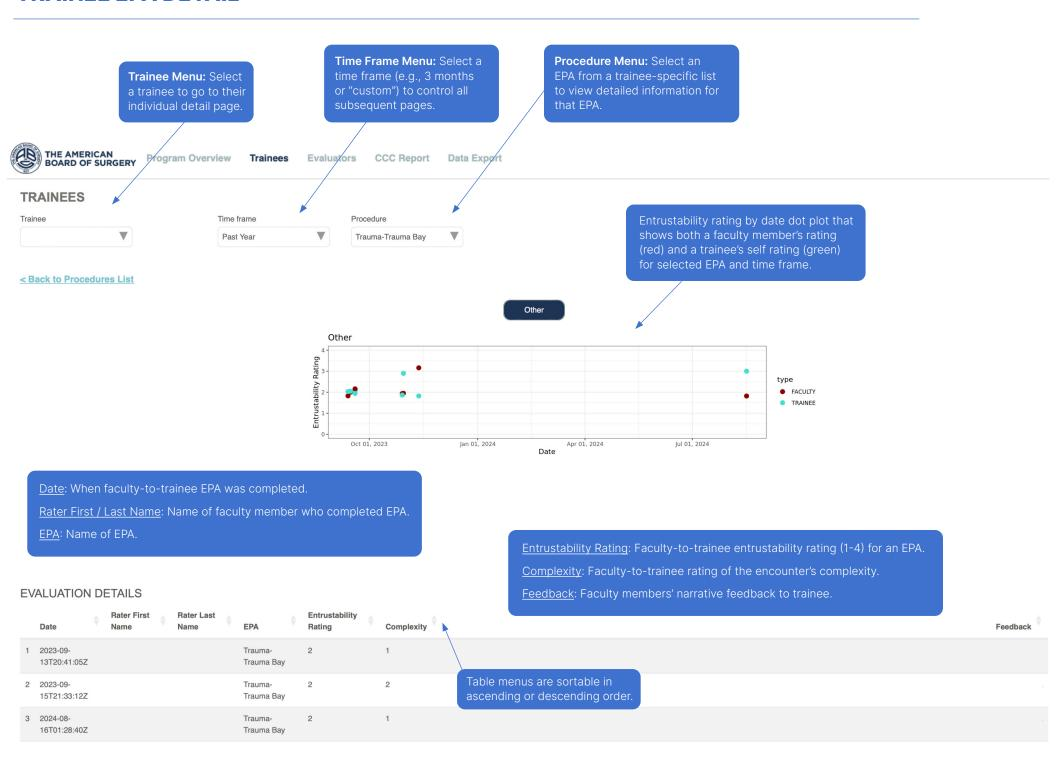


<u>Avg. Entrustability Rating (Std Dev)</u>: The simple average, or arithmetic mean, of numeric EPA ratings with standard deviation of ratings if there is more than one rating per procedure.

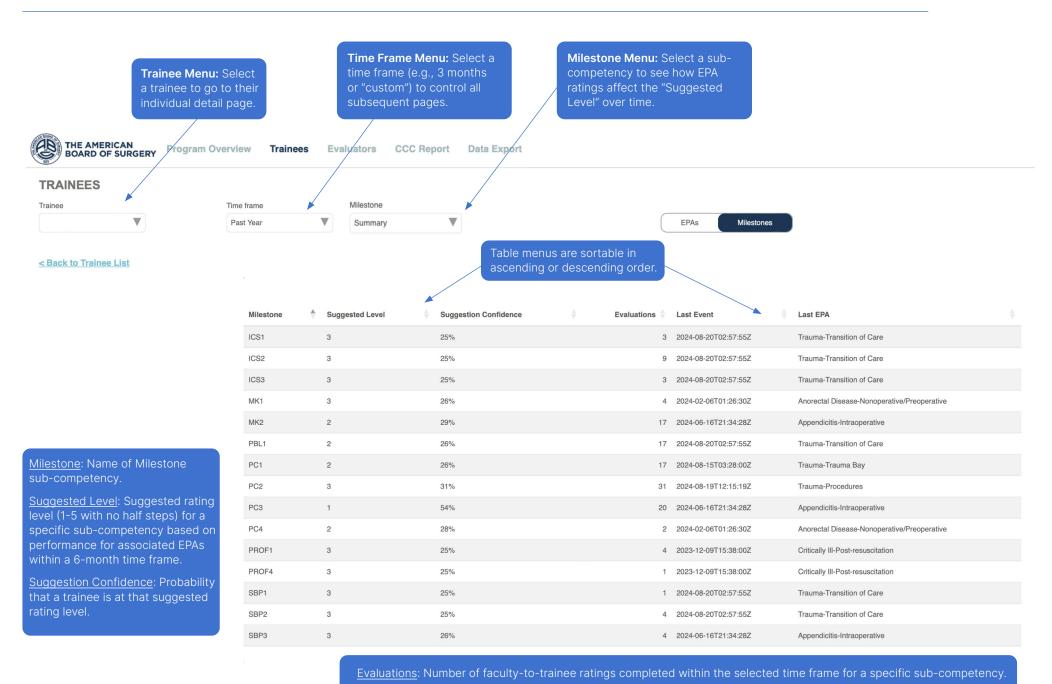
<u>Total Evaluations</u>: Number of faculty-to-trainee ratings completed within the selected time frame for a specific EPA.

Unique Raters: Number of unique raters within the selected timeframe for a specific EPA.

TRAINEE EPA DETAIL



TRAINEE MILESTONE SUMMARY



<u>Last Event</u>: The last time a faculty-to-trainee EPA was completed for a given sub-competency.

Last EPA: The name of the last faculty-to-trainee EPA (with phase) completed for a specific sub-competency.

EVALUATOR SUMMARY

Time Frame Menu: Select a time frame (e.g., 3 months or "custom") to control all subsequent pages.



Program Overview

Trainees

Evaluators CCC Report

Data Export

EVALUATORS

Time frame

Past 30 Days

 $\underline{\textit{\# of Evaluations Completed}}\text{: Number of faculty-to-trainee EPAs completed}.$

of Evaluations Initiated: Number of faculty-to-trainee EPAs initiated by faculty.

of Evaluations Sent: Number of ratings where a trainee or faculty was initiator.

Search Bar: Search functionality for faculty names.

Search:

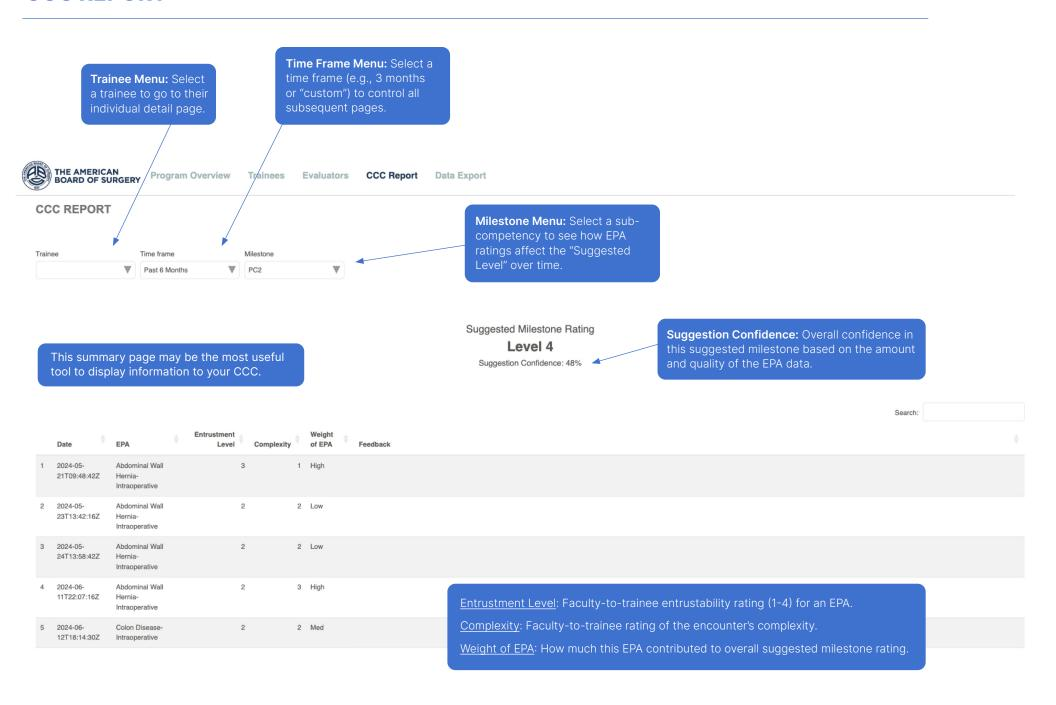
First Name Last Name # of Evaluations Completed 🖣	# of Evaluations Initiated 🏺	# of Evaluations Sent 🔷	Completion Rate 🖣	Evaluations with Feedback 🏺	Date Last Evaluation Submitted 🖣 Email
29	24	29	100%	76%	2024-08-22T21:29:14Z
11	11	12	92%	83%	2024-08-20T01:14:01Z
10	8	10	100%	0%	2024-08-22T16:11:35Z
3	0	9	33%	11%	2024-08-22T10:48:39Z
8	0	8	100%	100%	2024-08-20T14:32:34Z
7	0	8	88%	62%	2024-08-16T19:02:59Z
0	0	7	0%	0%	
7	2	7	100%	86%	2024-08-03T00:48:35Z
4	0	7	57%	0%	2024-07-30T21:04:51Z
3	0	6	50%	50%	2024-08-21T13:57:59Z
6	2	6	100%	100%	2024-08-22T17:54:13Z
6	3	6	100%	100%	2024-08-22T16:26:26Z
1	0	5	20%	20%	2024-08-09T00:30:35Z
2	0	5	40%	40%	2024-07-24T02:13:06Z
1	0	5	20%	0%	2024-08-13T14:04:32Z

<u>Completion Rate</u>: Percent of EPAs completed that were intiated by trainees.

Evaluations with Feedback: Percent of EPAs with narrative feedback.

<u>Date Last Evaluation Submitted</u>: Date and time of last faculty-to-trainee EPA.

CCC REPORT



Program Overview

Trainees

Evaluators

CCC Report

Data Export

DATA EXPORT



In this export:

- Data will reflect your program's data from July 1st 2023 onward.
- · Data may not include data submitted in the last 24 hours.
- · Your data will download as a .CSV file.

When considering use of this data, please consider multiple factors such as FERPA, local regulatory requirements, and, if being used for research, IRB protocols.